

www.peakdistrict.gov.uk



Tendering for Local Moorland Restoration Contracts - Peak District National Park context

Sue Fletcher Peak District National Park Authority

March 201



Peak District National Park (PDNP) context

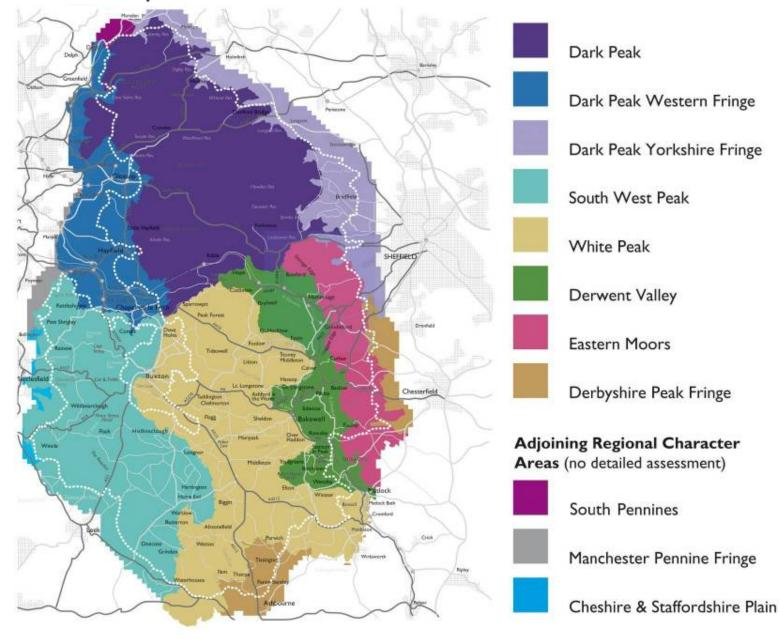
- Why this event?
- Landscape character areas
- Habitats
- Moorland landscapes and habitats
- Sources of funding
- What can be achieved landscape and habitats improvements
- What you can do and how that helps you and the Peak District



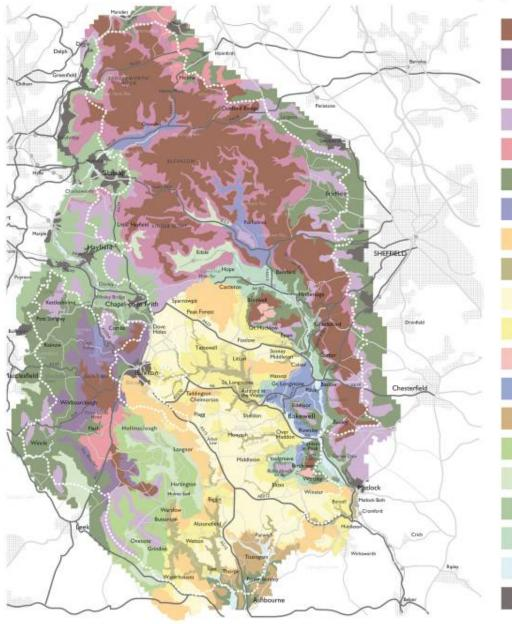
Why this event?

- Moors for the Future feedback that there is a lack of local contractors bidding for tenders
- Land Managers Forum group of farmers, land managers & PDNPA representatives working to agree a set of principles for farming in the Peak District National Park
- Individual farmer and land manager feedback
- Live & Work Rural research with farmers and contractors
 - Tender & contract paperwork
 - Collaboration & networking

Landscape Character Areas



Landscape Character Types



Open moors Moorland hills & ridges Moorland slopes & cloughs Enclosed gritstone upland Densely enclosed gritstone upland Wooded slopes & valleys **Reservoir valleys** Limestone hills & slopes Limestone dales Limestone plateau pastures Limestone village farmlands Gritstone village farmlands Estatelands Village farmlands on shale ridges Upland pastures Upper valley pastures Valley pastures with industry Valley farmlands with villages **Riverside meadows** Urban



White Peak Habitats


- Limestone Dales
- Upland Ashwoods
- Hay Meadows
- Unimproved Pastures
- Lead Rakes
- Limestone Heath





South-West Peak Habitats

- In-bye Land
- Heather Moorland
- Rush Pasture
- Blanket Bog
- Hay Meadows
- Rough Grazing
- Conifer Plantations





Dark Peak Habitats

- Heather Moorland
- Blanket Bog
- Upland Oak/birchwoods
- Rough Grazing
- Conifer Plantations
- Reservoirs





\bigcirc


Extent of moorland

Limestone Heath Blanket Bog Heather Moorland

Heather Moorland











Sources of funding – Classic national agri environment Schemes

- Countryside Stewardship Schemes (CSS)
 - Mainly the White Peak
 - Capital works programmes
- Environmentally Sensitive Areas (ESA)
 - North Peak ESA & South West Peak ESA
 - Conservation plans 2 year programme



Sources of funding – current national agri environment scheme

Environmental Stewardship Scheme


- Entry Level Scheme (ELS) & Uplands Entry Level (UELS) in severely disadvantaged areas
- Higher Level Scheme (HLS) includes conservation plans – 3 years of capital works





Sources of funding – PDNPA'S Environmental Enhancement Scheme

- Free conservation advice in the National Park (now through PDLMAS)
- Small grant scheme to plug gaps in national schemes:
 - Grant for conservation projects such as pond restoration, dry stone wall and hedge restoration
 - Annual payments for management of moorland, hay meadows, unimproved pastures
- No capital grants in ELS





What can be achieved – landscape and habitats improvements

- Fencing
- Walling
- Re wetting drain/grip blocking
- Scrape creation
- Moorland restoration heather cutting, transporting and spreading brash
- Air lifting of for example heather brash



What you can do and how that helps you and the Peak District

- Knowing what the agri environment funding is for and what it is trying to achieve - £16 million
- Knowing where to look for tender details
- Contractor lists
- The tender process
- The contract process
- Net working & collaboration
- More £'s into local businesses